
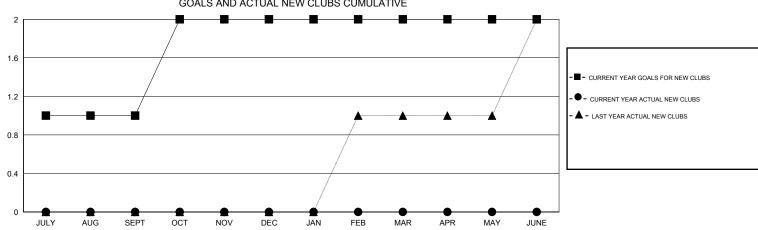


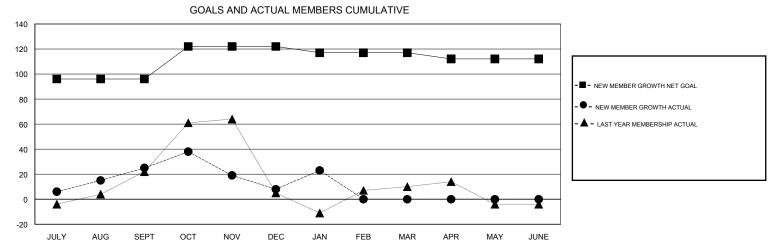
## MONTHLY MEMBERSHIP PROGRESS REPORT

District 310 E

Results as of: 1/31/2017







DROPPED CLUBS: 0  DROPPED MEMBERS		18 CLUBS OF 51 ADDED 1 OR MORE NEW MEMBERS	GENDER DISTRIB  MALE  FEMALE	669 (47.38%) 743 (52.62%)	
DECEASED	1	CLICK HERE FOR CUMULATIVE  MEMBERSHIP DATA	TOTAL FAMILY UNIT MEMBERS		38
CLUB CANCELLED OTHER	0 73		FAMILY MEMBERS PAYING HALF DUES		21
TOTAL	74				